4 CLASSROOM BLOCK (Black Cotton Soil)





- All dimensions are in millimeters unless otherwise stated. All dimensions are to checked and confirmed on site before
- Am difficulties are to clienced and confirmed on a commencement of any work.
 Written dimensions overrides scaled dimensions.
 Depth of pad foundation 1200mm.
 Depth of strip foundation 750mm.

- Any discrepancy or changes is to be reported to IOM site Engineer/Project manager before proceeding

Rev:	Date	Description:	Approved
	//		
	//		
	//		
	//		

Program



Enhancing Community Resilience and Local Governance Project

GOVERNMENT OF SOUTH SUDAN

Implemented By:

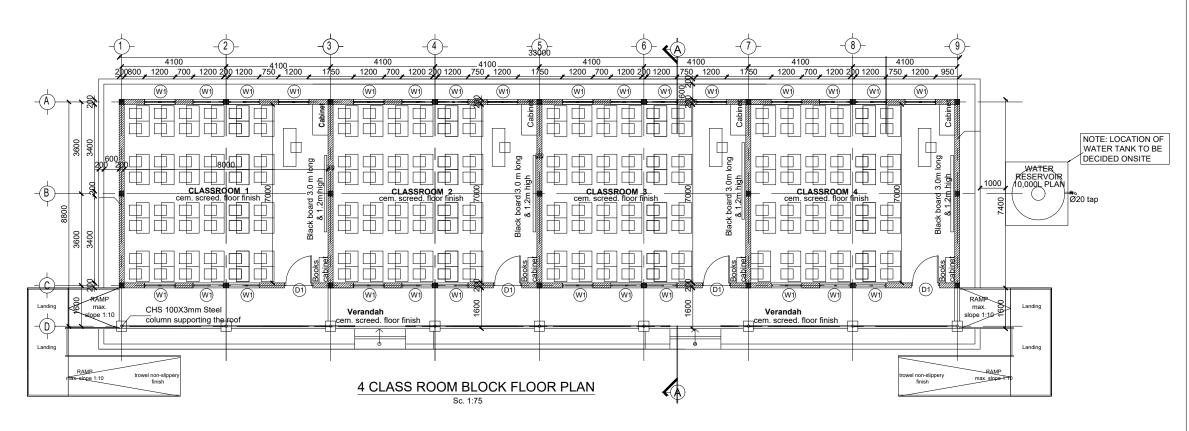


PROPOSED FOUR CLASSROOMS BLOCK

Drawing Tittle

COVER PAGE

Designed By: H.A	Drawn by: H.A
Checked: F.E & G.O	Approved:
Sheet #: 1/12	Scale: AS SPECIFIED
Date: 25 June 2024	Rev: 2







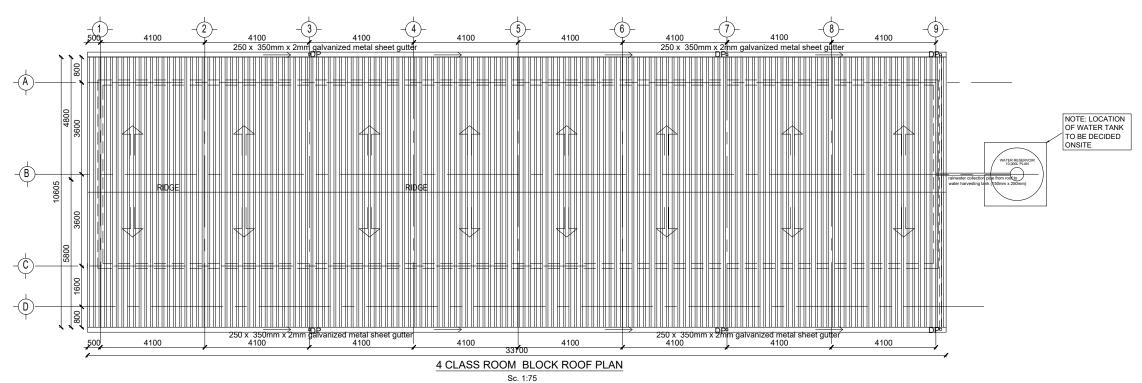
- All dimensions are in millimeters unless otherwise stated. All dimensions are to checked and confirmed on site before
- commencement of any work.

 Written dimensions overrides scaled dimensions.

 Depth of pad foundation 1200mm.

 Depth of strip foundation 750mm.

- Any discrepancy or changes is to be reported to IOM site Engineer/Project manager before proceeding



Min.200mm thick well compacted select

Rev:	Date	Description:	Approved
	//		
	//		
	//		
	//		

Program



Enhancing Community Resilience and Local Governance Project

GOVERNMENT OF SOUTH SUDAN

Implemented By:

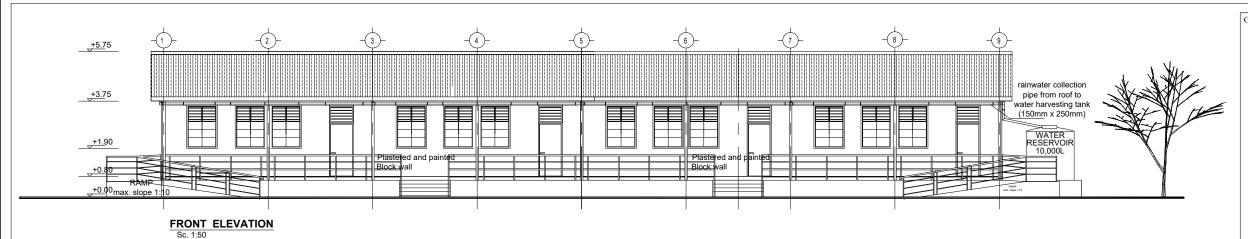


PROPOSED FOUR CLASSROOMS BLOCK

Drawing Tittle

FLOOR PLAN AND ROOF PLAN

	Designed By:	H.A	Drawn by: H.A
RC (both	Checked:	F.E & G.O	Approved:
te K	Sheet #:	2/12	Scale: AS SPECIFIED
	Date:	25 June 2024	Rev: 2





- All dimensions are in millimeters unless otherwise stated.
- All dimensions are to checked and confirmed on site before

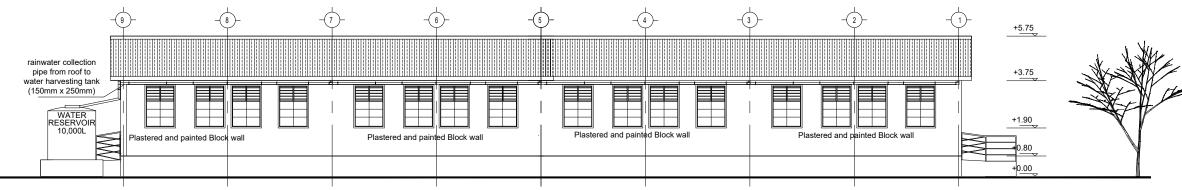
- All differishors are to directed and committed on site before commencement of any work.

 Written dimensions overrides scaled dimensions.

 Depth of pad foundation 1200mm.

 Depth of strip foundation 750mm.

 Any discrepancy or changes is to be reported to IOM site Engineer/Project manager before proceeding



REAR ELEVATION Sc. 1:75

-(A		ered and painted Block wall)D-	<u>+5.75</u> <u>+3.80</u>	<u>+5.75</u> ✓		Plastered and pair	nted Block wall	A)-
Gutter	Plastered and painted Block wall		Verandah	13.00	<u>+3.80</u>	Verandah	rainwater collection water harvesting ta WATER RESERVOIR 10,000L PLAN	Plastered and painted Block	Gutter
				+0.80 +0.00 +0.00	+0.65 +0.80				
	LEFT SIDE ELEVATION Sc. 1:50					RIGHT SI Sc. 1:50	DE ELEVATION		

Rev:	Date	Description:	Approved
	//		
	//		
	//		
	//		





Enhancing Community
Resilience and Local
Governance Project

GOVERNMENT OF SOUTH SUDAN

Implemented By:

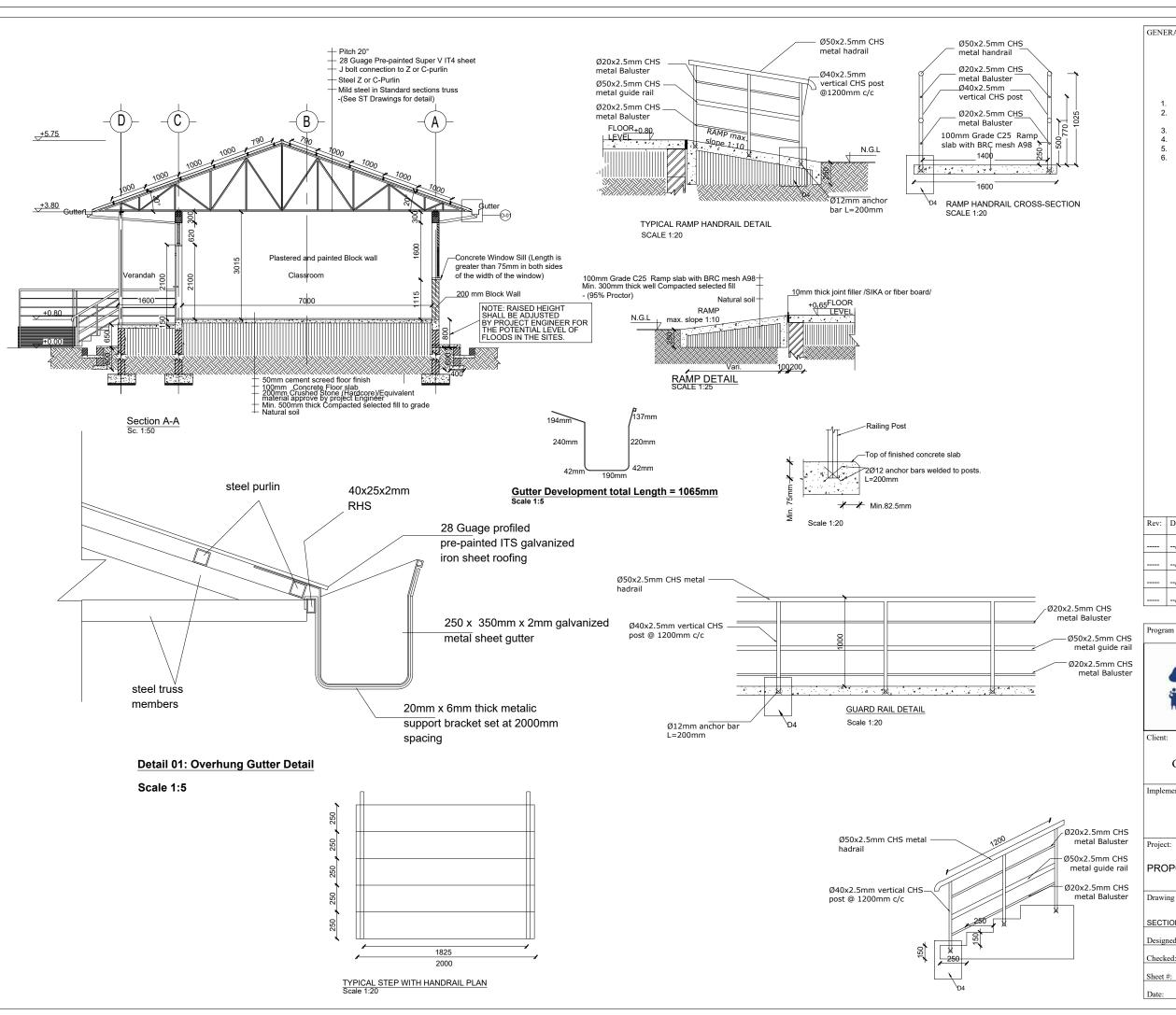


PROPOSED FOUR CLASSROOMS BLOCK

Drawing Tittle

FI EVATIONS

LLLVATIONS		
Designed By:	H.A	Drawn by: H.A
Checked:	F.E & G.O	Approved:
Sheet #:	3/12	Scale: AS SPECIFIED
Date:	25 June 2024	Rev: 0







- All dimensions are in millimeters unless otherwise stated.
- All dimensions are to checked and confirmed on site before
- commencement of any work.
 Written dimensions overrides scaled dimensions.
- Depth of pad foundation 1200mm. Depth of strip foundation 750mm.
- Any discrepancy or changes is to be reported to IOM site Engineer/Project manager before proceeding

Rev:	Date	Description:	Approved
	//		
	//		
	//		
	//		



Enhancing Community Resilience and Local Governance Project

GOVERNMENT OF SOUTH SUDAN

Implemented By:



PROPOSED FOUR CLASSROOMS BLOCK

Drawing Tittle

SECTION, RAMP AND STAIR DETAILS

Designed By:	H.A	Drawn by: H.A
Checked:	F.E & G.O	Approved:
Sheet #:	4/12	Scale: AS SPECIFIED
Date:	25 June 2024	Rev: 2

STRUCTURAL NOTES:

- 1) Building shall be founded on load bearing stone masonry wall having a depth of 750mm and pad foundation having depth of 1200mm from the natural ground level with bottom of excavation compacted prior to laying the foundation wall.
- II) Stone masonry foundation shall be placed on the natural black cotton soil and achieve a minimum bearing capacity of 100 KN/m2.
- III) Foundation trench excavation to be approved by the Engineer prior to the construction of the stone masonry foundation.
- **Material Specification** IV)
- A) Grade of Structural Concrete

C-25 (Cube characteristics strength of 25 MPa, mix ratio 1:1.5:3) for columns and beams;

C-20 (Cube characteristics strength of 20 MPa, mix ratio 1:2:4 for floor slab)

Concrete reinforcement bar

Grade 460 (Characteristics yield strength of fyk = 460 MPa)

Steel hollow section for roofing system, verandah column and plates

Grade C: Tensile Strength = 375 Mpa

Yield Strength = 275 Mpa

D) Grade of Bolts

Grade 4.6: Yield Strength = 240 Mpa

Tensile Strength = 400 Mpa

- **Durability Requirements** V)
- Concrete Cover to Reinforcement
 - Floor slabs: 25mm.
 - Beams: 25mm
 - Columns: 25mm
 - All foundation (below the ground level): 50mm
- Protection of steel work
 - Surface preparation by blast cleaning, pickling process or where approved by wire
 - Application of one coat of an approved pre-fabrication fabrication primer e.g. Zinc chromate

GENERAL NOTES:



- All dimensions are in millimeters unless otherwise stated. 2. All dimensions are to checked and confirmed on site before
- commencement of any work.
- Written dimensions overrides scaled dimensions
- Depth of pad foundation 1200mm
 Depth of strip foundation 750mm.
- Any discrepancy or changes is to be reported to IOM site Engineer/Project manager before proceeding



Program



Enhancing Community Resilience and Local **Governance Project**

GOVERNMENT OF SOUTH SUDAN

Implemented By:

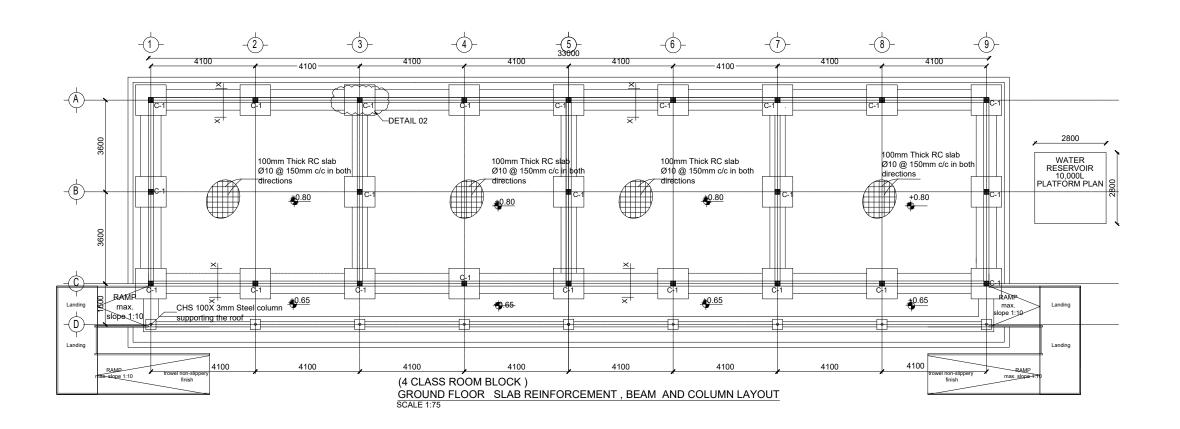


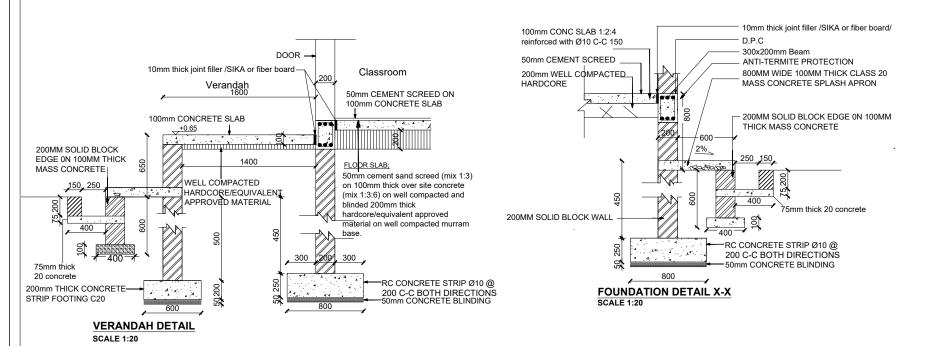
PROPOSED FOUR CLASSROOMS BLOCK

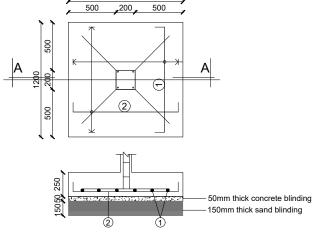
Drawing Tittle


STRUCTURAL NOTES

0111001010	LINGILO	
Designed By:	H.A	Drawn by: H.A
Checked:	F.E & G.O	Approved:
Sheet #:	5/12	Scale: AS SPECIFIED
Date:	25 June 2024	Rev: 2
Date:	25 Julie 2024	Rev: 2









FOUNDATION DETAIL - DETAIL 2 SCALE 1:20

GENERAL NOTES:



- All dimensions are in millimeters unless otherwise stated. 2. All dimensions are to checked and confirmed on site before
- commencement of any work.
 Written dimensions overrides scaled dimensions.
- Depth of pad foundation 1200mm. Depth of strip foundation 750mm.
- Any discrepancy or changes is to be reported to IOM site Engineer/Project manager before proceeding

Rev:	Date	Description:	Approved
	//		
	//		
	//		
	//		

Program



Enhancing Community Resilience and Local Governance Project

GOVERNMENT OF SOUTH SUDAN




Project:

PROPOSED FOUR CLASSROOMS BLOCK

Drawing Tittle

FOUNDATION PLAN AND FOUNDATION DETAILS

Designed By	: H.A	Drawn by: H.A
Checked:	F.E & G.O	Approved:
Sheet #:	6/12	Scale: AS SPECIFIED
Date:	25 June 2024	Rev: 2





- All dimensions are in millimeters unless otherwise stated.
- All dimensions are to checked and confirmed on site before
- commencement of any work.

 Written dimensions overrides scaled dimensions.

 Depth of pad foundation 1200mm.

 Depth of strip foundation 750mm.
- Any discrepancy or changes is to be reported to IOM site Engineer/Project manager before proceeding





Rev: Date

GOVERNMENT OF SOUTH SUDAN

Description:

Approved

Implemented By:

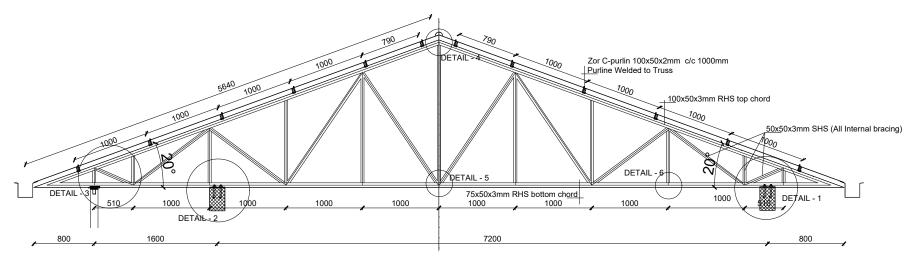


PROPOSED FOUR CLASSROOMS BLOCK

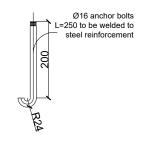
Drawing Tittle

TRUSS LAYOUT AND DETAILS

Designed By:	H.A	Drawn by: H.A
Checked:	F.E & G.O	Approved:
Sheet #:	7/12	Scale: AS SPECIFIED
Date:	25 June 2024	Rev: 2



TRUSS T-1 DETAIL SC:1.25

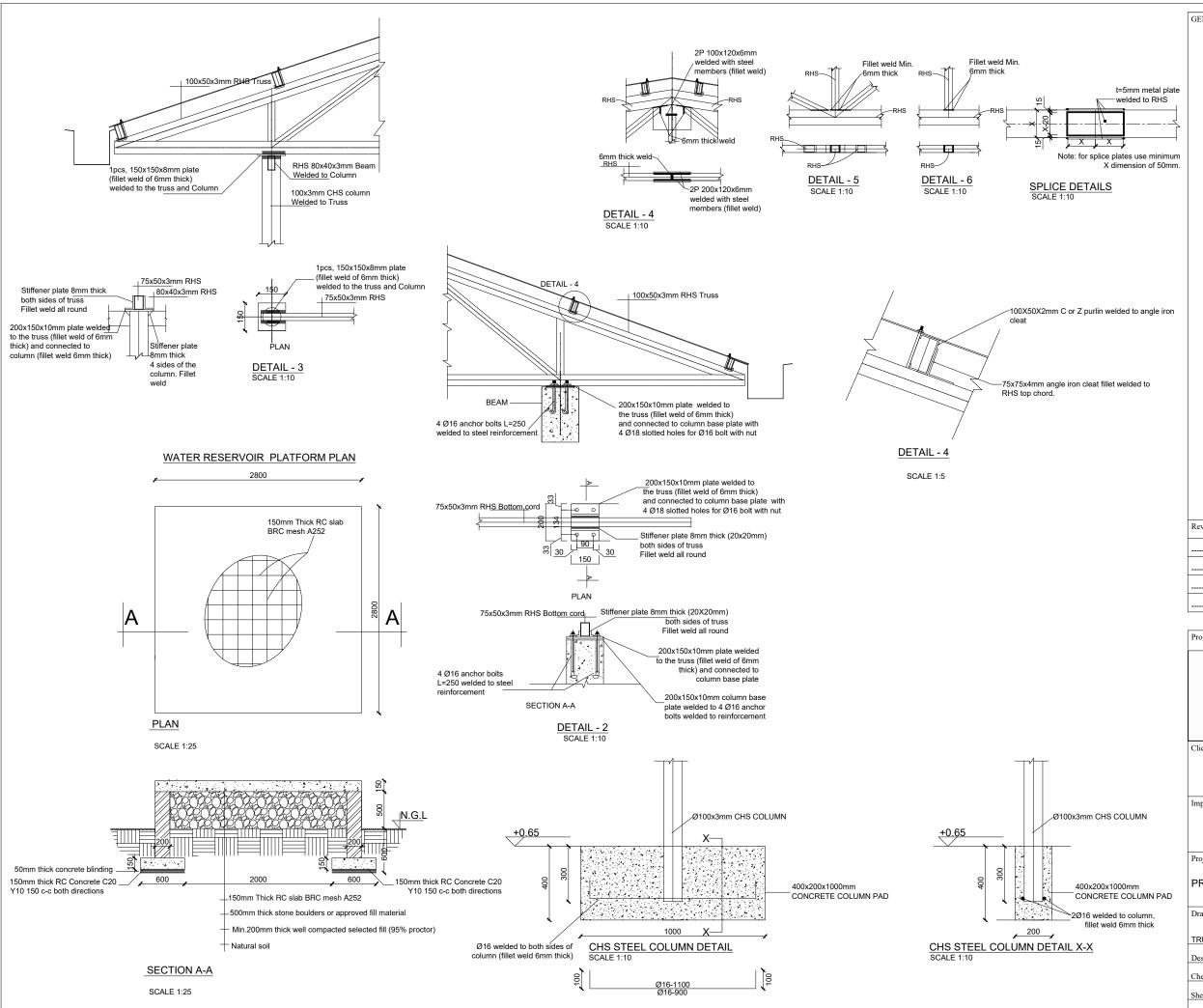




Purlin to G.I Sheet J bolt Details SCALE 1:5

Beam to Truss J bolt Details

SCALE 1:5





- All dimensions are in millimeters unless otherwise stated. All dimensions are to checked and confirmed on site before
- commencement of any work.
 Written dimensions overrides scaled dimensions.
- Depth of pad foundation 1200mm. Depth of strip foundation 750mm.
- Any discrepancy or changes is to be reported to IOM site Engineer/Project manager before proceeding

Rev:	Date	Description:	Approved
	//		
	//		
	//		
	//		





Enhancing Community Resilience and Local Governance Project

GOVERNMENT OF SOUTH SUDAN

Implemented By:





Project:

PROPOSED FOUR CLASSROOMS BLOCK

TRUSS, TANK SHED AND COLUMN DETAILS

Designed By:	H.A	Drawn by: H.A
Checked:	F.E & G.O	Approved:
Sheet #:	8/12	Scale: AS SPECIFIED
Date:	25 June 2024	Rev: 2







- All dimensions are in millimeters unless otherwise stated.
- All dimensions are to checked and confirmed on site before
- commencement of any work.

 Written dimensions overrides scaled dimensions.

 Depth of pad foundation 1200mm.

 Depth of strip foundation 750mm.

- Any discrepancy or changes is to be reported to IOM site Engineer/Project manager before proceeding

Rev:	Date	Description:	Approved
	//		
	//		
	//		
	//		

Program



Enhancing Community Resilience and Local Governance Project

≳[™] -1.20

300 50mm thick concrete blinding

150mm thick sand blinding

© 4Ø12 124 50 200 124 50 124 50 124 50 124 50

SECTION 1-1 SCALE 1:25

COLUMN C-1

<u>∕aø8 c/c</u>175 L=596

GOVERNMENT OF SOUTH SUDAN

Implemented By:



PROPOSED FOUR CLASSROOMS BLOCK

Drawing Tittle

BEAM AND COLUMN DETAILS

BETWITTED COLONIA BETTWEE		
Designed By: H.A		Drawn by: H.A
Checked:	F.E & G.O	Approved:
Sheet #:	9/12	Scale: AS SPECIFIED
Date:	25 June 2024	Rev: 2

DOOR SCHEDULE

Door Name	D1	
Quantity	4	
	-	
Frame material	RHS steel frame 40mm x 40mm x 2mm	
Frame finish	Painted with 2 coats of antirust paint & 2 coats of enamel paint	
Door leaf construction	90D Opening, 1.5mm casement metal panel	
Burglar Proofing	RHS 25mm x 25mm x 2mm Vertical steel bars at equal intervals welded to frames on the interior side.	
Ironmongry	stainless steel pull-push bar handle	
Louver	0.5mm thick steel louvers at top welded to RHS frame. Louver to be covered with approved mosquito net.	
	+3.50 <u>1</u> +2.90 <u>1</u> +0.80 <u>1</u> 1100	

WINDOW SCHEDULE

Window Name	W1	
Quantity	28	
Frame material	LTZ steel frame 40mm x 40mm x 2mm	
Frame finish	Painted with 2 coats of antirust paint & 2 coats of enamel paint	
Window leaf construction	1.5mm casement metal pane	
Burglar proofing	RHS 25 X 25 X 2 mm steel bars welded to frames at equal spacing behind glazings on the interior side	
Ironmongry	stainless steel pull-push bar handle	
Louver	0.5mm thick steel louvers welded to RHS frame. Louver to be covered with approved mosquito net. +3.50 +2.90	
	+1.90	
	1	

GENERAL NOTES:



- 1. All dimensions are in millimeters unless otherwise stated.
 2. All dimensions are to checked and confirmed on site before commencement of any work.
 3. Written dimensions overrides scaled dimensions.
 4. Depth of pad foundation 1200mm.
 5. Depth of strip foundation 750mm.
 6. Any discrepancy or changes is to be reported to IOM site Engineer/Project manager before proceeding

Rev:	Date	Description:	Approved
	//		
	//		
	//		
	//		

Program



Enhancing Community Resilience and Local Governance Project

GOVERNMENT OF SOUTH SUDAN

Implemented By:



PROPOSED FOUR CLASSROOMS BLOCK

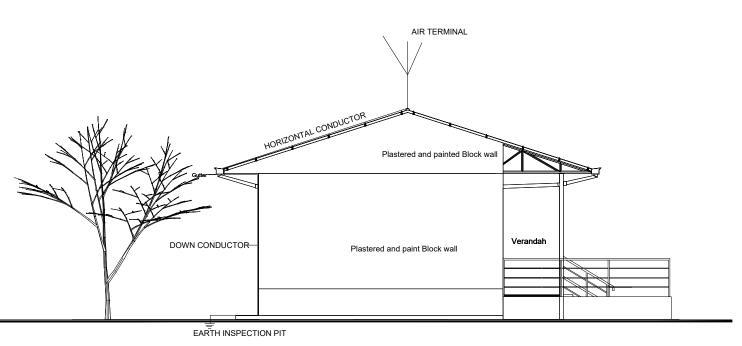
Drawing Tittle

DOOR AND WINDOW SCHEDULE

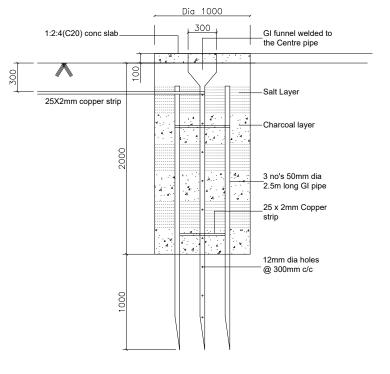
Designed By:	H.A	Drawn by: H.A
Checked:	F.E & G.O	Approved:
Sheet #:	10/12	Scale: AS SPECIFIED
Date:	25 June 2024	Rev: 0

EARTH INSPECTION PIT HORIZONTAL CONDUCTOR HORIZONTAL CONDUCTOR RIDGE RIDGE AIR TERMINAL AIR TERMINAL LIGHTNING PROTECTION PLAN

SCALE 1:60



LEFT SIDE ELEVATION Sc. 1:50



EARTH PIT Scale 1:20

GENERAL NOTES:



- All dimensions are in millimeters unless otherwise stated. 2. All dimensions are to checked and confirmed on site before

- All differsions are to checked and confirmed on site before commencement of any work.
 Written dimensions overrides scaled dimensions.
 Depth of pad foundation 1200mm.
 Depth of strip foundation 750mm.
 Any discrepancy or changes is to be reported to IOM site Engineer/Project manager before proceeding

Rev:	Date	Description:	Approved
	//		
	//		
	//		
	//		

Program



Enhancing Community
Resilience and Local
Governance Project

GOVERNMENT OF SOUTH SUDAN

Implemented By:



PROPOSED FOUR CLASSROOMS BLOCK

Drawing Tittle

LIGHTNING PROTECTION

LIGHTINING	RUTECTION	
Designed By: H.A		Drawn by: H.A
Checked:	F.E & G.O	Approved:
Sheet #:	11/12	Scale: AS SPECIFIED
Date:	25 June 2024	Rev: 2

